SOFTBALL NEW ZEALAND SCORERS ASSOCIATION



STAT TRAK MANUAL

2010

TABLE OF CONTENTS16th September 2010

Tips	3
StatTrak Symbols	4
Getting Started	5
Tools Menu	5
Statistics	6
Game Update	7
Reports	8
Game Type	10
Rename Categories	10
Design Input Screen – Batting,	11
Design Input Screen – Pitching	12
Design Input Screen – Fielding	13
Setting Up	14
Update	14
Add Team	15
Rosters	16
Filters	19
Entering Team Information	20
Entering Game Information	21
Add Game	21
Game Entry Screen	22
Player Entry Screen	24
Line Up	25
Batting Statistics	26
Pitching Statistics	27
Fielding Statistics	28
Checking Statistics	29
Batting Totals	29
Pitching Totals	30
Fielding Totals	31
Reports	32
Menu	32
Batting	33
Setting Up	34
Setting up Batting Reports	35
RBI's and Home Runs	37
Pitching Report	38
Fielding Report	39
Individual Players	40
Game Scores	41
Box Scores	42
Selecting Players by Position	43
Selecting Most Home Runs and RBI's for All Teams	44
Export	46

<u>TIPS</u>

Import Button on Games

If you are tracking game scores for two teams that played each other, you don't need to enter the same Game Entry Screen info for both teams.

Add the game for one team first.

Then on the Game Entry Screen for the other team select the opponent team from the Drop down Box and then click Import to initialize the game info. (Date, location, innings, runs, game type, notes) from the opponent. Remember to click the Import Game Notes checkbox.

Batting, Pitching and Fielding Reports on Tool Bar (B P F)

Same as reports menus.

Quicker to click on than Report menu.

Stats for all teams in the Tournament.

Click and Drag on all teams.

All names should be highlighted in white (with blue background).

Click on B, P, or F. Every player will appear.

Updating Games out of Sequence.

If you want to change game number 7 to game number 3 for example, select game 7 on the game list and click change. Then change game number 7 to 3 on the game entry screen and press OK.

If you have missed entering a game the same applies. On the game entry screen type in the number the game should be. A question will appear on the screen. Just follow the directions.

Printing

All reports are best produced using the **Arial** Font with a size 12. When reports are shown on the screen use the + or - to resize the Players' names column. When you are satisfied click on the Printer Button on the Tool Bar.

Click on Page Setup Button ⁶ on the Tool Bar and change from Portrait to Landscape, then click on Printer Button.

Top Batter and Pitcher Reports

It is still necessary to find Top Batters and Top Pitchers from individual team reports as we still use a % per team for our cut-offs.

StatTrak Symbols

Some of the symbols used by StatTrak might not be familiar with you, so here are the main ones.

- PA Plate Appearances (Same as our IB)
- G Game (the number of games the players has played)
- SO Strike Out
- BK Balk (Same as our Illegal Pitch)
- IP Innings Pitched
- HB Hit Batter (Same as our Hit Pitch)

R - Runs (Every time a runner crosses home plate safely)

BI's - RBI's (It only comes out this way on the Box Score)

- CO's Catchers Obstruction (Same as our IA)
- OBP On Base Percentage (Same as our Reach Base Ave)

All of these are straight forward, but there are a few symbols that we are using in a special manner because StatTrak does not analyse Reach Base and Sacrifices as we require. The following is to be used:

OE - On base on an error - Every time someone reaches 1st base on an error.

Note - Make sure before you start entering each team that the check box on the Tools/Options/Statistics Screen (Include On-Error (OE) in On-Base Percentage (OBP) contains an X (this ensures that OE's are included in the OBP Calculation).

SH – Use for Sacrifice Hits and Sacrifice Flies.

SF – Use only as below.

Note. StatTrak analyses SH and SF differently for calculating Reached Base stats and the use of SF will generate incorrect stats!

- SHE For each SHE enter one SF and one OE
- SHFC For each SHFC enter one SF and one OE

Cannot be a SHFC if:

- 1. The base runner being played is taken OUT
- 2. The base runner being played gets there on an ERROR

FC - Fielders Choices

Use this symbol in the following cases:

a. on base on FC where there is no out taken - record as FC - included on OBP

- b. if the lead runner is safe ahead of the throw no error record as FC
- c. if the lead runner is out, don't include it in FC

d. if the lead runner is safe on an error - record as OE, not FC - still included in OBP

Note: FC cannot be used for SHFC as Stat Trak counts one PA for each SH and each FC.

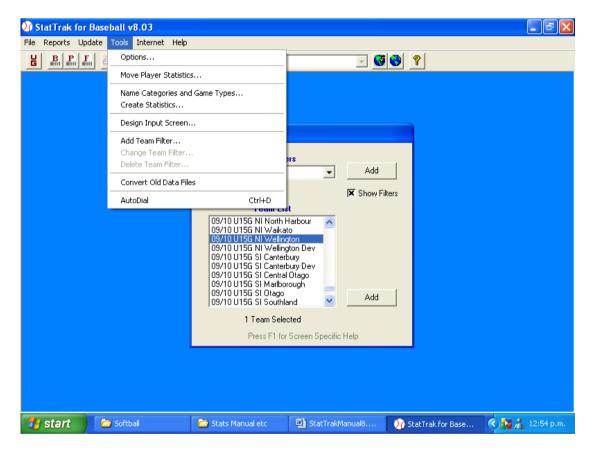
- **Double SB** To be recorded against the Catcher
- **CS3 CS4** To be recorded against the Fielder in Stat Trak

GETTING STARTED

Tools – Top of Screen –Click

Tools Menu

- 1. Options
- 2. Move Player Statistics
- 3. Name Categories & Game Types
- 4. Create Statistics
- 5. Design Input Screen
- 6. Add Team Filter
- 7. Convert Old Data Files DO NOT TOUCH
- 8. AutoDial



9. Click on **Options.**

Tip – Clicking in option boxes will put in or remove "x" (checkmarks).

OPTIONS

Statistics

- 1.
- Click in the 1st box Click in the 2nd box 2.
- Change text to 7 innings 3.
- 4. Leave this blank.
- 5. Leave this blank.

₯ StatTrak for Baseball v8.03				-	I 2 10 X I 2 - 5 ×
<u>File Reports Update Tools Internet</u>	<u>H</u> elp				
			v	3	
	ptions]
ſ	Statistics	Game Update	Reports	General	
	🕱 Include Or	n-Error (OE) in On-Base	Percentage (OBP)		
		elder's Choice (FC) in O			
	7 🔽 Innir (FBA	ngs per Game for comp A) and Strike Outs per (uting Earned-Run Av Game (SOG)	erage	
		nbers with commas			
		'instead of 0 for stats t		uted	
	(for exampl	le, BA when there are (JABJ		
				Close	

Click on Game Update Tab. 6.

OPTIONS

Game Update.

- 1. Nothing in batting and spray charts, "x" in pitching and fielding check-boxes.
- 2. Click in 2^{nd} box 3. Click in 3^{rd} box 4. Click in 4^{th} box

- Click in 4th box
 Click in 5th box
 Nothing in 6th box
 Nothing in 7th box
 Nothing in 8th box

					□≥w×■≥
File Reports Update Tools Internet					
			7		
	Options				
	Statistics	Game Update	Reports	General	
	Advanced Data	a Entry (lefty/righty an	id multiple fielding pos	itions):	
	🔲 Batting and	l Spray Charts 🛛 🔀	Pitching 🗵 Fie	lding	
	🕱 Warn if run	s scored don't match	between Game and F	Player Screen	
	🕱 Warn if run	s allowed don't match	n between Game and	Player Screen	
	🕱 Enter score	by innings on Game	Screen		
			B+HB+CO+SO+SH+S ers Faced) for pitchers		
	🗖 Show OPP	ONENT on Player En	itry Screen		
	🗖 Color Code	d Spray Charts (instea	ad of all black spray cl	hart lines)	
	🗖 Show Real	Time Entry		Close	

9. Click on Reports Tab.

OPTIONS

Reports

Display Player Name.

- 1. Click on *First and Last Name* option button.
- 2. Click on Show Player Number

Box Scores – Opponent.

3. Click on Show Opponent Players.

Display opponent's totals on batting, pitching and fielding reports.

4. Nothing in box.

B×

5. Click on **General Tab.**

OPTIONS

<u>General</u>

1. Click on Show Filters on Select Team Screen.

See 'Tips' for use of Team Filters.

2. Click on Show Tool Bar.

You can change the background colour if you wish.

₯StatTrak for Baseball v8.03		
<u>File Reports Update Tools Internet</u>	<u>H</u> elp	
		3 68 2
	Options	
	Statistics Game Update Reports	General
	Show Filters on Select Teams Screen	
	🔀 Show Tool Bar	
	- Main Screen Background Color:	
	Change Color	
		Close

3. Click on Close.

Name Categories and Game Types (still on Tools Menu).

Game Type

- 1. Click on Change.
- 2. Add year and name of Tournament. i.e. 09/10 U15G (adding the year is very important).
- 3. Click on OK.

Rename Categories.

Click on B2 – add RCH. B3 – RAB.

Pressure is not a requirement at National Tournaments,

NOTE: B5, P5, F5 = Gam. Do not touch these are for NZ Stats only

🕅 StatTrak for		- 7 ×
File Reports Up	date Tools Internet Help	
L B P I		
	Name Categories and GameTypes Game Types Batting Pitching Fit 09/10 SS Boys Batting Pitching Fit Pit Fit Fit Pit Fit Fit Pit <	slding 1 2 3
	09/10 W'men Clubs	
	<u>A</u> dd <u>C</u> hange <u>D</u> elete	am
		e
🦺 start	🖳 StatTrakManual8.03 📝 StatTrak for Baseball	🌾 🏭 🤽 8:56 p.m.

7. Click on **Close.**

Design Input Screen – Batting

(Still on Tools Menu)

1. Click on Batting.

Follow instructions for moving category.

- 2. Click on and hold and move what you do not require to the **Not on Input Screen** boxes.
- 3. Arrange the **Batting Input Screen** in the order as set out below. Include Runs, OE and FC.

🕂 StatTrak for	Baseball v8.03	- 7 ×
File Reports Up	date Tools Internet Help	
L B P F	■ B I U E = = ■	
	Design Your Own Input Screen - Drag and Drop	
	Drag and Drop Category to Any Open Cell	
	Not on Input Screen BATTING Input Screen Format	
	B4 F F F F F F F F F F F F F F F F F F F	
	SO SF Gam	
	C Bitching Drag to empty cell (on right or left)	
	C Eielding Release mouse button OK Cancel	
🛃 start	🕎 StatTrakManual8.03 🎲 StatTrak for Baseball	🔇 🌆 👗 8:57 p.m.

Some of the symbols used you might not be familiar with, so here are the batting ones.

- **PA** Plate Appearances.
- **SO** Strike Outs.
- **CO** Catchers Obstruction (same as our IAE).
- **R** Runs (Every time a runner crosses home plate safely).
- 4. Click on **Pitching**.

Design Input Screen – Pitching

Follow instructions for moving category.

- 1. Click on and hold and move what you do not require to the **Not On Input Screen** boxes.
- 2. Arrange the **Pitching Input Screen** in the order of the scoresheet.

🕥 StatTrak for Baseball vi				
File Reports Update Tools	Internet Help			
🖁 🗄 🖺 🖪 🖪 🖪		_	🔄 🚭 💙 🔋	
ſ	Design Your Own Input Scre	en - Drag and Drop		
		d Drop Category to Any O	pen Cell	
	Not on Input Screen		IG Input Screen Format	
	CO Sho	BF	R WP	
	SH P1	W	ER HB	
	SF P2		Bk	
	PO P3	IP	H	
	GS P4	1/3	2B B	
	GF	SO	3B S	
	CG	BB	HB	
	Sv		gam	
	C Batting Click and	d hold on category <u> </u>	Default Clear	
		empty cell (on right or left)		
	C Fielding	mouse button	OK Cancel	
	nelease			
🛃 start 🛛 🔛 StatTr	akManual8.03 🛛 🕥 StatTral	k for Baseball		🔇 🎦 🚵 8:57 p.m.

Some of the symbols in pitching are different as well.

IP – Innings Pitched.

- **BK** Balk (Same as our Illegal Pitch).
- HB Hit Batter (Same as our HP).
- **B & S** Balls and Strikes the pitcher has thrown.
- 3. Click on **Fielding.**

Design Input Screen – Fielding

Follow instructions for moving category.

- 1. Click on and hold and move what you do not require to the **Not on Input Screen** boxes.
- 2. Arrange the Fielding Input Screen in the order of the scoresheet.

3 StatTrak for Baseball v8.03	_ @ 🗙
File Reports Update Tools Internet Help	
Design Your Own Input Screen - Drag and Drop	
Drag and Drop Category to Any Open Cell	
Not on Input Screen FIELDING Input Screen Format	
C Batting Click and hold on category O Default Clear	
C Etching Drag to empty cell (on right or left)	
Fielding Release mouse button OK Cancel	
🐉 Start 🔛 🖼 StatTrakManual8.03 🕥 StatTrak for Baseball	🔇 🎦 🧎 8:57 p.m.

3. Click on OK.

SETTING UP

<u>Update</u>

Top of Screen – Click.

Drop Down Menu.

- 1. Games.
- 2. Roster.
- 3. Add Team.
- 4. Change Team Information.
- 5. Delete Team.

🕅 StatTra	c for Baseball v8.03							_ 7 🗙
File Reports	; <mark>Update</mark> Tools Internet He	lp						
E B.	Games	Ctrl+U			🖂 🔇 😌	8		
	Roster							
	Add Team Change Team Information Delete Team							
	Delete Player Results		eams					
		09/1 09/1 09/1 09/1 09/1 09/1 09/1 09/1	Team Filters eams <u>Team List</u> 0.015G NI Hutt Valley 0.015G NI Manawatu 0.015G NI Manly Warringa 0.015G NI Waikato 0.015G NI Waikato 0.015G NI Wallington Dev 0.015G SI Canterbury 0.015G SI Canterbury Dev 0.015G SI Canterbury Dev	ah	Add Show Filters			
			1 Team Selected					
			Press F1 for Screen	Specific He	elp			
🛃 star	StatTrakManual8.03	🐠	StatTrak for Baseball				¢ 5 32	8:59 p.m.

For the next section the order changes.

SETTING UP - CONT

Add Team

(Update Button).

- Enter Long Name Season, Tournament, Association or Club e.g. 09/10 U15G Wellington
- 2. Enter Short Name WN. (This is what will print).

For Men's and Women's Open and Secondary School Tournaments – Use full names.i.e. 09/10 SS (B) Newlands Boys High- Short would be NWLDS.

🕥 StatTrak for Baseball v8.0		
File Reports Update Tools Int		
BRF BA		
	Change Team	
	Long Name:	09/10 SS B Newlands College
	Short Name:	NWLDS
	Contact Person:	
	Phone Number:	
	Email:	
	Notes:	
	1	
		<u>C</u> hange Cancel
🛃 start 📄 🗁 Softball	📄 Stats Manı	nual 🔄 StatTrakMan 🕡 StatTrak for 🌈 Secondary 5 🄇 1:28 p.m.

Note – the Season and Tournament in the Long Name is vital because of collating Life Time Stats.

Also make sure if you have two teams competing from the same school, make sure you put (B) or (G) after their name.

SETTING UP -CONT

<u>Rosters</u>

Highlight appropriate Team

StatTrak for				∎₽⊠
File Reports Upo	date Tools Internet Help			
L B P F			- 3 3	
		Team List 09/10 U15G NI Hutt Valley 09/10 U15G NI Manawatu 09/10 U15G NI Manly Warringah 09/10 U15G NI North Harbour 09/10 U15G NI Waikato 09/10 U15G NI Waikato 09/10 U15G NI Waikato 09/10 U15G NI Waikato 09/10 U15G NI Schutter 09/10 U15G NI Waikato 09/10 U15G SL Canterburg 09/10 U15G SL Canterburg 09/10 U15G SL Canterburg	Add Show Filters Add	
🛃 start	🖳 StatTrakManual8.03	🕥 StatTrak for Baseball		🔦 🎦 🧎 9:00 p.m.
Start	Brachakmanualo.05	Vp Stattraktor Baseball		atoo huur

2. Click on **Update/Roster.**

SETTING UP – CONT

Rosters - Cont

- 1. Click on Add.
- 2. Type in first name Press **Tab.**
- 3. Type in Surname Press **Tab.**
- 4. Type in shirt number.

If they have two different numbers add the second shirt number in the **Notes** box.

- 5. Click on **OK.**
- 6. Click on **Add** again.

7. Do Not Touch Birthdate or Address Line 1/2

Do this until you have the whole team entered.

Do this for every team.

Once you have added a team, their name will appear in the **Team List Box.**

📝 StatTrak fo	r Baseball v8.03			- - X
File Reports U	pdate Tools Internet Help			
H B P				
	Roster - 09/10 U1 5G NI W All Players Abbott. Lance Abbott. Tina Abe, Moe Abelson, Jeanna Able, Hamish Abolins-Reid, Jesse Abrahams, Ashleigh Abrahams, Kerrie Abrahams, Kerrie Abrahams, Jos Acker, Caroline Acker, Lawis Ackerd, Brittany A'Court, Nigel Adams, Charlie Adams, Charlie Adams, Charlie Adams, Daniel Adams, Dean Adams, Dean Adams, Dean Adams, Dean Adams, Dean Adams, Eruera Adams, Beoffrey Adams, Hayden	Roster Anderson, Aizaya Francis, Emma Graham, Jaymee Grant, Rima Hautiti-Parapara, Ngaere Heke, Caela Higgins, TeRina Lovatt, Madison Noanoa, Wanaka Rangiawha, Kayla Rauhini, Emily	Address Line 2: City: State/Prov: Zip/Postal: WN Home Phone: Dial Email Address: Notes:	
🐉 start	🖳 StatTrakManual8.03	🛛 🕥 StatTrak for Baseball .		Å 9:01 p.m.

8. Click on Close.

SETTING UP - CONT

Rosters Cont.

Once all the teams have been entered you can then print out their rosters.

This is a handy reference for you, selectors and the board Rep.

- 1. Click on **Reports.**
- 2. Click on **Roster.**

🕅 StatTrak for Baseball v8.03	
File Reports Update Tools Internet Help	
Hereit B. L. B. J. U. E. E. E. E. Times New Roman ▼ Ø ● ?	
🖓 Roster 📃 🗖 🔀	
Roster - 09/10 U15G NI Wellington	
Aizaya Anderson - 81	
Emma Francis - 66	
Jaymee Graham - 68	
Rima Grant - 2	
Ngaere Hautiti-Parapara - 30	
Caela Heke - 2	
TeRina Higgins - 89	
Show Player Number Show Phone Numbers Show Birth Date Sort Close	
Show Address Show Email Address 🕅 Show Notes	
🛃 Start 🔄 🖄 StatTrakManual8.03 🕥 StatTrak for Baseball 📀 🖓 🕺 90	:02 p.m.

The only boxes that should have an "x" in are *Show Player Number* and *Show Notes*.

Clicking on the sort button gives you the option of having the following:

- a. Last name
- b. First name
- c. Uniform Number.
- d. You can decide in ascending or descending order.

The uniform number could be ideal for selectors as that is what they look at as they do not know all of the players.

6. Click on **Close.**

SETTING UP - CONT

Filters

These are used to group related teams so only those teams are displayed on the team list to make it smaller and easier to work with. Useful for teams in a particular league or year.

- 1. Click **Add** next to **Team Filters** on the Select Teams List or Add Team Filter from the Tools Menu to add a team filter.
- 2. Just give the filter a name (09/10 U15G NI), select the teams and then click **Add.**

📝 StatTrak for	Baseball v8.03			- 7 🛛
File Reports Up	date Tools Internet Help			
B P F			v 🕑 🖸 🛛	?
		Select Teams Team Filters 09/10 U15G NI Team List 09/10 U15G NI Auckland 09/10 U15G NI Hawkes Bay 09/10 U15G NI Hawkes Bay 09/10 U15G NI Hutt Valley 09/10 U15G NI Manawatu 09/10 U15G NI Manay Warringah 09/10 U15G NI North Harbour 09/10 U15G NI Wellington 09/10 U15G NI Wellington 09/10 U15G NI Wellington 09/10 U15G NI Wellington	Add Show Filters	
		9 Teams Selected		
		Press F1 for Screen Spec	iific Help	
背 start	StatTrakManual8.03	🎲 StatTrak for Baseball		🔇 🌆 🧎 9:03 p.m.

ENTERING TEAM INFORMATION

- 1. Highlight team you wish to enter.
- 2. Click on either UG or Game in Update drop down menu.

📝 StatTrak for Baseball v8.03			
File Reports Update Tools Internet Help			
		- 3 3	
	Iect Teams Team Filters 09/10 U15G NI ▼ Team List 09/10 U15G NI Auckland 09/10 U15G NI Auckland 09/10 U15G NI Hutt Valley 09/10 U15G NI Manawatu 09/10 U15G NI Manly Warringah 09/10 U15G NI Manly Warringah 09/10 U15G NI Walkato 09/10 U15G NI Walkato 09/10 U15G NI Walkington 09/10 U15G NI Walkington 09/10 U15G NI Walkington 09/10 U15G NI Walkington 1 Team Selected Press F1 for Screen Specific	Add F Show Filters	
StatTrakManual8.03	🕥 StatTrak for Baseball		🔦 🎦 🧎 9:04 p.m.

Add Game.

1. Click on **Add Game button.**

分 StatTrak for Baseball v8.03			
File Reports Update Tools Internet Help		J 🖉 😂 💡	
Game Menu - 09/10 U	15G NI Wellington		
	Game List		
2 14/01/2010 3 14/01/2010 4 15/01/2010 5 15/01/2010 6 15/01/2010 7 16/01/2010 8 16/01/2010 9 17/01/2010	09/10 U15 Girls 09/10 U15G NI 09/10 U15 Girls 09/10 U15G NI	North Harbo 13-4 WON Manly Warri 3-4 los Hawkes Bay 15-7 WON Waikato 8-7 WON Auckland 5-12 los Wellington 7-0 WON Manawatu 9-7 WON Hawkes Bay 8-1 WON	7 5t 7 8 5 7 7 7
Add Gameh	ange Delete Delete		se
🛃 start 👜 StatTrakManual8.03.	🕖 StatTrak for Baseball		🔇 🎦 🔏 9:04 p.m.

Game Entry Screen.

Game number appears automatically.

1. Change date if necessary.

Game Type

2. Click on your Tournament.

Game Location

3. Click on this and type in the park/grounds.

Innings Played

4. Type in the number of Innings Played.

Opposition

- 5. Click on arrow above the team's name and the team's in the tournament will appear.
- 6. Click on the team played against.
- 7. Add the number of runs scored in appropriate innings by innings boxes.
- 8. Click on **Home Team** if the team you are inputting is the home team or click to remove the "x".

Score by Innings – Leave this turned on. This is useful for reporters who usually want to know when the runs were scored.

	Baseball v8.03	- 7 🛛
File Reports Up	date Tools Internet Help	
	Game Entry Screen - 09/10 U15G NI Wellington	
	Sunday, January 17, 2010 Game Types Game Number: 10 Game Date: 17/01/2010 09/10 NFC Womens month/day/year 09/10 NFC Mens 09/10 U198	
	Game Location: Colquhoun Park 09/10 U15B SI 09/10 U15B SI 09/10 U15B SI 09/10 U15B SI 09/10 U15G SI 09/10 U15G SI 09/10 U15G SI Innings Played: 6 Double Plays: 0 09/10 U15 Grids NI	
	1 2 3 4 5 6 7 8 9 X Final 09/10 U156 NI Auckland • 2 0 0 2 4 3 0 0 0 11	
	09/10 U15G NI Wellington 1 0 0 2 4 0 0 0 0 7	
	Game Notes: #40 116 mins TT 11-7 Umpires: B. Smith, W. Saunders, Scorer, A. Kensington	
	Player Entry Standard Import OK Cancel	
🐉 start	🖳 StatTrakManual8.03 🕥 StatTrak for Baseball	9:05 p.m.

Game Notes.

- 9. Add your game number from the Tournament Programme.
- 10. Add the game time in minutes.
- 11. Add the TT Score.
- 12. Add a note if the game is a forfeit.
- 13. You must add the scorer's and umpires names. This to be done after the above information. The reason being is that sometimes only the first line of notes is printed on the Games Score report. But this is recorded for lifetime info.

See "Tips" on Import Button.

StatTrak for File Reports Up	Baseball v8.03
File Reports Op	uate roois internet neip
	Game Entry Screen - 09/10 U15G NI Wellington
	Sunday, January 17, 2010 Game Types Game Number: 10 Game Date: 17/01/2010 09/10 NFC Womens month/day/year 09/10 U198
	Game Location: Colquhoun Park 09/10 U15B SI 09/10 U15B NI 09/10 U15B NI 09/10 U15G SI 09/10 U15G SI 09/10 U15G SI 09/10 U15G SI
	1 2 3 4 5 6 7 8 9 × Final 09/10 U15G NI Auckland 2 0 0 2 4 3 0 0 1 1
	09/10 U15G NI Wellington 1 0 0 2 4 0 0 0 7 F Home Team F Show Innings (entering runs by inning is optional)
	Game Notes: #40 116 mins TT 11-7 Umpires: B. Smith, W. Saunders, Scorer, A. Kensington
	Player Entry Standard Import OK Cancel
🐉 start	🖳 StatTrakManual8.03 🕥 StatTrak for Baseball

14. Click on OK.

Player Entry Screen

The player entry screen appears. Before entering data, set up the player lineup in batting order.

Bat		nt 0 15G NI Wellington 0 Spray Click Row/Column to Select Emma Francis Keri -Moana Simeon Michelle Walker Jaymee Graham Kayla Rangiawha Madison Lovatt Edan Taufitu-Moses Rima Grant Aizaya Anderson Ngaere Hautiti-Parapara TeRina Higgins Emily Rauhihi Tavlor Siolo	PA Emma Francis PA H 0 SB 0 R 0 BB 0 2B 0 CS 0 0 SH 0 3B 0 RCH 0 HP 0 HR 0 0E 0 RAB 0 CO 0 RBI 0 FC 0 </th
	0 0 layer Results Co me Screen		Played In Game + 1 -1 Plate Appearances (total times up - NOT AB) Totals OK Cancel

<u>Line – up.</u>

For the first Game enter the names as they appear on the scoresheet. Click on name in **Roster.**

- 1. Click on Add.
- 2. If the person is a starter a tick comes up on the **Starter** checkbox.
- 3. If the person in the line-up comes on as a substitution, when you have added them to the line-up, click on the **Starter** checkbox to remove the tick. Their name will be indented. Therefore you can tell from the line-up who started and who was a substitute. (Line up should read the same as Official Score Sheet as per example)
- 4. Click on **Fielding Position.** (1st box).
- 5. Choose the position they played in Click.
- 6. If they have played in more than one position click on $2^{nd}/3^{rd}$ boxes.
- 7. There is no DR position. Use the PR for this.

Do this until you have your line-up. After a few games the line-ups may not change that much, so you can save time by copying the line-up from a previous game.

- 1. Click on **Copy Line-up from Game**.
- 2. Click on or red to move a player up or down the order.

Remember to check their fielding positions as these may have changed

- StatTrak for Baseball v8.03 - 8 × Game Lineup Roster Lineup Order 1 Wanaka Noar -Keri -Moana Simeon 2 Madison Lovatt (CE) V Starter Michelle Walker 3 TeRina Higgins (C) 4 Keri - Moana Simeon (P) Jaymee Graham Positions Kayla Rangiawha Madison Lovatt 5 Jaymee Graham (DP) 6 Emily Rauhihi (DP) Add 7 Ngaere Hautiti-Parapara (2B) 8 Michelle Walker (RF) ===> 1st LF -Edan Taufitu-Moses Rima Grant Aizava Anderson 9 Emma Francis (SS) 2nd ---• 10 Taylor Siolo (18) 11 Edan Taufitu-Moses (38,18) 12 Aizaya Anderson (PH) End Of Lineup Ngaere Hautiti-Parapara TeRina Higgins <=== 3rd -Emily Rauhihi Taylor Siolo Remove Wanaka Noanoa 4th ----Caela Heke <u>A</u>II. Clear ОK Copy Lineup From Game: Ŧ Cancel 👜 StatTrakManual8.03.... 🔇 🌆 🧘 - 9:09 p.m. 🛃 start 🎲 StatTrak for Baseball ...
- 3. When you have finished Click on **OK**.

Now we can enter a game.

Batting Statistics.

Add the first person's batting statistics.

- Click in PA and type the number of Plate Appearances or Click with the mouse on the +1 'box' at bottom right of screen.
- 2. Use the mouse or the Tab key to move between data fields.

Note: There is no AB field – StatTrak works this out automatically.

3. Continue until all the batting data has been added.

You can see when you have added player statistics, a softball appears in their batting/pitching/fielding boxes.

Also an 'x' appears in the box – **Played in Game**.

For any players who have played in the game but had no stats, click this checkbox. There must always be softball symbols for at least 9 batters and 9 Fielders. A DR, PH, PR and possibly a DP will not have a symbol in the fielding column, and the DEFO or Flex Player may not have a symbol in the Batting Column

Sector Contraction of		J X
and the second se	Construction of the second state to the sec	
	11 1 9 0 Lineup Boster Flayed In Game Image: Content of the second se	
🐴 start	🔄 StatTrakManual8.03 🎲 StatTrak for Baseball 😵 🏠 8:45	5 p.m.

Now to enter the pitching stats.

Pitching Statistics.

- 2. Click in the pitching column against the pitcher's name.
- Click in BF and type the number of Batters Faced or Click with the mouse on the +1 'box' at bottom right of screen and continue clicking until you have reached the appropriate number for the statistic you are entering.
- 4. Continue until all the pitching data has been added.

Remember that you have to put a 1 or 2 in the 1/3 box instead of .333 or .667.

You can see when you have added player statistics as a softball appears against their name in the pitching box.

StatTrak for Baseball v8.03 File Reports Update Tools Internet Help	
Standard Player Entry - 09/10 U15G NI Auckland 11 Game 10 09/10 U15G NI Auckland 11 09/10 U15G NI Wellington 7 Bat Pitch Field Spray Click Row/Column to Select Image: Column to State (CF) Image: Column to State (CF) Madison Lovatt CF) Image: Column to State (CF) Image: Column to State (CF) Image: Column to State (CF) Image: Column to State (CF) Image: Column to State (CF) Image: Column to State (CF) Image: Column to State (CF) Image: Column to State (CF) Image: Column to State (CF) Image: Column to State (CF) Image: Column to State (CF) Image: Column to State (CF) Image: Column to State (CF) Image: Column to State (CF) Image: Column to State (CF) Image: Column to State (CF) Image: Column to State (CF) Image: Column to State (CF) Image: Column to State (CF) Image: Column to State (CF) Image: Column to State (CF) Image: Column to State (CF) Image: Column to State (CF) Image: Column to State (CF) Image: Column to State (CF) Image: Column to State (CF) Image: Column to State (CF) Image: Column to State (CF) Image: Column to State (CF) Image: Column t	PA H 1 SB 0 R 1 PA H 1 SB 0 R 1 BB 0 2B 0 CS 0 SH 0 3B 0 RCH 1 HP 0 HR 0 0E 0 RAB 4 CO 0 RBI 0 FC 0 0 SO 2 SF 0 Gam 0
11 19 10 Player Results Count Lineup Roster Game Screen Iearr	Image: Played In Game +1 -1 Plate Appearances (total times up - NOT AB) -1 I Totals OK Cancel
🛃 start 🖳 StatTrakManual8.03 🕥 StatTrak for Baseball .	🤇 🎦 🚠 8:45 p.m.

Also an 'x' appears in the box – **Played in Game.**

Click on Fielding column.

Fielding Statistics.

- 1. Add the first person's fielding statistics.
- Click in A and type in the number of assists Or Click with the mouse on the +1 'box' at bottom right of screen and continue clicking until you have reached the appropriate number for the statistics you are entering.
- 3. Continue until all fielding data has been added.

You can see when you have added someone as a softball appears in his or her fielding box.

Also an "x" appears in the box – **Played in Game.**

If they field in more than one position after entering their stats for their first position, click on the **Second Position button** and enter their statistics for this position.

Once you have entered each player's fielding statistics a tick appears in their **Fielding Position boxes.**

If a fielder has taken part in the game, but has not recorded any A, PO, E, remember to click on the *Played in Game Box.* Reason: This ensures that Stat Trak Fielding reports will include that game in the Total Number of games played in the field for the player.

	o <mark>r Baseball v8.03</mark> Jpdate Tools Internet Help	
	Internet Trep Standard Player Entry - 09/10 U15G NI Wellington Game 10 09/10 U15G NI Auckland 11 09/10 U15G NI Auckland 11 09/10 U15G NI Wellington 7 Bat Pitch Field Spray Click Row/Column to Select 00 Wanaka Noanoa (LF) 7 01 Wanaka Noanoa (LF) 7 02 Wanaka Noanoa (LF) 7 03 Wanaka Noanoa (LF) 7 04 Madison Lovatt (CF) 7 05 Wanaka Noanoa (LF) 7 05 Wanaka Namon (P) 7	D Batting: Wanaka Noanoa (LF) PA H 1 SB 0 R 1 BB 0 2B 0 CS 0 8 1 BB 0 2B 0 CS 0 8 1 1 SH 0 3B 0 RCH 1
	11 1 9 0 Lineup Roster	Played In Game +1 -1 Plate Appearances (total times up - NOT AB)
	<u>Game Screen</u> <u>Iean</u>	n Totals OK Cancel
🐉 start	StatTrakManual8.03 🕥 StatTrak for Baseball .	🤨 🌇 🚠 8:45 p.m.

Now to see if everything balances.

CHECKING STATISTICS

After you have added the game – at the bottom of each column – **batting/pitching/fielding** there is a number. This shows you how many batters/pitchers/fielders were used in the game.

Checking Batting Totals.

- 1. Click on any player in the **Batting Column.**
- 2. Click on **Team Totals.**

This will give the team totals for the game entered. Should balance with your Box Score on the Scoresheet.

	Baseball v8.03 date Tools Internet Help	- - X
File Reports Up	Standard Player Entry - 09/10 U15G NI Wellington Game 10 09/10 U15G NI Auckland 11 09/10 U15G NI Auckland 11 09/10 U15G NI Wellington 7 Bat Pitch Field Spray Click Row/Column to Select Ø Ø Wanaka Noanoa (LF) Ø Ø Wanaka Noanoa (LF) Ø Ø Madison Lovatt (CF) Ø Ø TeRina Higgins (C) Ø Ø Keit-Moana Simeon (P) Ø Jaymee Graham (DP) Ø Emily Rauhihi (DP) Ø Ngaere Hautiti-Parapara (2B)	
	Image: Screen Michelle Walker (RF) Image: Screen Image: Screen Image: Screen Image: Screen	
📲 start	🖄 StatTrakManual8.03 🕥 StatTrak for Baseball	8:45 p.m.

Check that:

- PA = Box score total.
- BB + SH + Hp + CO agree with the Box Score
- Other batting totals agree with the totals row on the score sheet
- H + BB + HP + CO + OE + FC = RCH.
- Total Runs Scored by players = Total runs scored in the game.
- PA SH = RAB

CHECKING STATISTICS - CONT

Checking Pitching Statistics.

- 1. Click on the pitcher in the pitching column.
- 2. Click on Team Totals.

This will give you the team total for the game entered.

This is a great double check when you have more than one pitcher and if they pitched split innings.

StatTrak for Baseball v8.03 File Reports Update Tools Internet Help Standard Player Entry - 09/10 U15G NI Wellingto Game 10 09/10 U15G NI Auckland 11	n Batting: Wanaka Noanoa (LF)
9/10 L115G NI Wellington 7 Bat Pitch Field Spray Click Row/Column to Select 10 10 Wanaka Noanoa [LF] 10 10 Madison Lovatt [CF] 10 10 TeRina Higgins [C] 10 10 Keri -Moana Simeon [P] 10 10 Keri -Moana Simeon [P] 10 10 Keri -Moana Simeon [P] 11 10 Semily Rauhihi (DP) 12 10 Keri -Moana Simeon [R] 13 10 Ngaere Hautiti-Parapara (2B) 14 10 Ngaere Hautiti-Parapara (2B) 15 10 Emma Francis (SS) 16 10 Edan Taufitu-Moses (3B) 10 10 Edan Taufitu-Moses (3B) 10 11 Aizaya Anderson (PH)	PA A H 1 SB 0 P 1 BB 0 2B 0 CS 0 SH 0 3B 0 PCH 1 HP 0 HR 0 0E 0 RAB 4 CO 0 RBI 0 FC 0 S0 2 SF 0 Gam 0
11 1 9 0 Lineup Boster Player Results Count	

CHECKING STATISTICS - CONT

Checking Fielding Statistics.

- 1. Click on any player in the fielding column.
- 2. Click on Team Totals.

This will give you the team totals for the game entered.

Y StatTrak for File Reports Up	Baseball v8.03 date Tools Internet Help Standard Player Entry - 09/10 U15G NI Wellington Game 10 09/10 U15G NI Auckland 11 09/10 U15G NI Auckland 11 09/10 U15G NI Wellington 7 Bat Pitch Field Spray Click Row/Column to Select 7 0 Wanaka Noanoa (LF) 0 Wanaka Noanoa Simeon (P) 0 Wanaka Roanoa Simeon (P) 0 Wanaka R	PA H 1 SB 0 R 1 Batting: Wanaka Noanoa (LF) PA H 1 SB 0 R 1 BB 0 2B 0 CS 0 SH 0 SH 1 HP 0 HB 0 CE 0 RAB 4 CO 0 RBI FC 0 Gam 0 SO 2 SF 0 Gam 0
	11 1 9 0 Lineup Boster Player Results Count Team T	Image: Played In Game +1 -1 Plate Appearances (total times up - NOT AB) otals OK
🐉 start	📑 StatTrakManual8.03 🕥 StatTrak for Baseball	🗘 🏹 🔏 8:45 p.m.

If you have had to make any changes, DOUBLE CHECK the totals again.

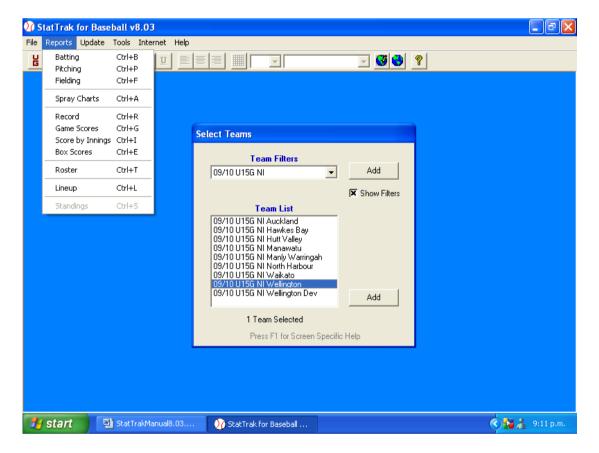
- 3. Click on **OK** and the Game Menu returns.
- 4. Click Close.

You have now added a game. Well Done.

REPORTS

Menu.

Batting Pitching Fielding Spray Charts Record Game Scores Score by Innings Box Scores Roster Line-up



Batting

Default Report – This report comes preset with the program. We need to add our own Batting Report.

🕅 StatTrak for Baseball v8.0	-	-	·	istics	- Of	iicia	Bati	ting F	Repor	rt]								_ 6	X
🕥 File Reports Update Tools	Intern	et He	lp															-	a ×
📙 🖪 P F 🎒 🔒 B A	<u>ע</u>		≣∃		12	•	Aria	I			•	3 😌	?						
				- 09					Velli										
Player	PA		BB	SH	SF	ΗP	со		2B	3B	HR	RBI	so	SB	cs	OBP	Slg	BA	
Kayla Rangiawha	30	29	0	1	0	0	0	13	1	1	1	8	2	1	0	.517	.655	.448	
Keri -Moana Simeon	34	25	- 7	1	0	1	0	9	1	1	0	4	5	0	0	.576	.480	.360	
TeRina Higgins	28	24	2	1	0	1	0	8	0	1	0	- 7	- 7	2	0	.556	.417	.333	
Wanaka Noanoa	- 24	21	3	0	0	0	0	- 7	0	0	0	1	6	0	1	.500	.333	.333	
Aizaya Anderson	- 14	12	2	0	0	0	0	4	0	0	0	2	- 7	2	0	.429	.333	.333	
Taylor Siolo	29	22	5	0	1	1	0	- 7	0	0	1	10	3	1	0	.586	.455	.318	
Michelle Walker	26	20	4	1	0	1	0	6	0	0	1	4	- 7	3	0	.560	.450	.300	
Emma Francis	26	24	1	1	0	0	0	6	0	3	1	5	8	1	0	.360	.625	.250	
Madison Lovatt	36	30	3	2	1	0	0	- 7	0	0	1	3	8	3	0	.471	.333	.233	
Emily Rauhihi	- 18	16	2	0	0	0	0	3	0	2	0	2	- 7	1	0	.278	.438	.188	
Jaymee Graham	18	13	5	0	0	0	0	2	0	0	0	1	- 7	1	0	.389	.154	.154	
Edan Taufitu-Moses	12	10	1	0	0	1	0	0	0	0	0	0	5	0	0	.167	.000	.000	
Ngaere Hautiti-Parapara	5	4	1	0	0	0	0	0	0	0	0	0	2	1	0	.400	.000	.000	
Caela Heke	4	2	2	0	0	0	0	0	0	0	0	0	2	0	0	.500	.000	.000	
TOTALS	304	252	38	7	2	5	0	72	2	8	5	47	76	16	1	.475	.417	.286	
Players	4	•	1		Clic	k For		Selec Com	t Cate; pute	gories	So	rt	F	orma	t	Minim	um	Clos	•
🛃 start 🔛 StatTrak	1anual8.	_		🕜 Sta	ıtTrak I	or Ba		_			10						<u>د ک</u>	9:52 p	- 1

Click on Format button.

Setting Up.

To add our own Batting Report - Click on **Add.**

👀 StatTrak for Baseball v	/8.0	3 -	[Ba	tting	g Statistics - Official Batting	, Rej	port]							X
🏹 File Reports Update To	ools	Inte	ernel	: He	elp									_ 8 ×
	3 2	۲ <u>۱</u>	ī	E				- 3	?					
	_			8.01	ect Report Format									
Player	G	R	P/	Sei	ect Report Format					CS	OBP	Slg	BA	
Kayla Rangiawha	9	8	- 30							0	.517	.655	.448	
Keri -Moana Simeon	10	- 7	3		Report Formats	_	- Uni	date —		0	.576	.480	.360	
TeRina Higgins	9	10	- 28		Official Batting Report BBI					0	.556	.417	.333	
Wanaka Noanoa	9	- 7	2		Home Runs			Add		1	.500	.333	.333	
Aizaya Anderson	-7	4	1-		Pressure Bat		-			0	.429	.333	.333	
Taylor Siolo	10	- 7	- 29		nztopbat ibb			<u>C</u> hange		0	.586	.455	.318	
Michelle Walker	9	6	- 26		Default Report		-			0	.560	.450	.300	
Emma Francis	8	6	26		sb cs			Delete		0	.360	.625	.250	
Madison Lovatt	10	10	36				-			0	.471	.333	.233	
Emily Rauhihi	9	3	- 18							0	.278	.438	.188	
Jaymee Graham	9	4	- 18							0	.389	.154	.154	
Edan Taufitu-Moses	8	2	1:					OK		0	.167	.000	.000	
Ngaere Hautiti-Parapara	2	1								0	.400	.000	.000	
Caela Heke	3	1						Cancel		0	.500	.000	.000	
						-								
TOTALS	10	76	30	_		-				1	.475	.417	.286	
+ Players					Click Format to Sel	ect C	ategori	es					,	
ALL PLAYERS				•	<u>C</u> o	mpu	ite	<u>S</u> ort	E	orma	at	<u>M</u> inim	um	Close
🛃 start 🛛 🖳 Statī	ſrakM	lanu	al8.0		🕥 StatTrak for Baseball							(h 🖬	9:14 p.m.

Setting up Batting Reports

1. Type in Report Name – Official Batting Report

The screen that now appears has two columns – Not on Report and Report Line.

We need to change this to the order of the report in the Stat Pack.

- 2. Move the fields you do not want to Not on Report column.
 - a) Click on the field to be moved.
 - b) Click on \leftarrow arrow.
- 3. To change the order of the fields Click on \leftarrow arrow.
 - a) Highlight the field that will come after the field you want to add
 - b) Click on \rightarrow arrow.

Continue in this way until you have the report format.

4. Set the sort order (in this case it should be BA).

Once you have everything in the order that you require

5. click **OK.**

👀 StatTrak for Baseball v	/8.0	3 -	[Batting Statistics - Official Batting Statistics - Official Batti	atting Repor	t]		
🕥 File Reports Update To	ools	Int	ernet Help				_ 8 ×
	3 Z	·	Report Format				
Player	G	R	Report Format Name:		Sort Order	OBP SIg BA	
Kayla Rangiawha	9	8	Official Batting Report		BA 💌	.517 .655 .448	
Keri -Moana Simeon	10	_7				.576 .480 .360	
TeRina Higgins	9	10	·	Report Line	Descending	.556 .417 .333	
Wanaka Noanoa	9	4		G 🔼	O Ascending	.500 .333 .333	
Aizaya Anderson	7	4	OE	R PA		.429 .333 .333	
Taylor Siolo	10	4	FC	AB		.586 .455 .318	
Michelle Walker	9	- 6	DP RC	BB SH		.560 .450 .300	
Emma Francis	8	40	TA	SF	<u>D</u> efault	.360 .625 .250	
Madison Lovatt	10	10	PP SBA	HP CO		.471 .333 .233	
Emily Rauhihi	9	-	CHS	н	Clear	.278 .438 .188 .389 .154 .154	
Jaymee Graham Edan Taufitu-Moses	9 8	4	LHS	2B		.389 .154 .154 .167 .000 .000	
		4	PAV <=== BS2	3B HR		.167 .000 .000	
Ngaere Hautiti-Parapara Caela Heke	2	1	BS3 📃	RBI	ОК	.400 .000 .000	
Саеїа пеке	3	_	BS4 BS5	SO = SB		000. 000. 000.	
TOTALS	10	70	7.4	CS _	Cancel	.475 .417 .286	
TOTALS	10	70	RCH 💌	obr 💌		.475 .417 .200	
			CE 1 5	to Coloration 1			
+ Players				to Select Categ			0
- ALL PLAYERS			•	<u>C</u> ompute	Sort Eorma		Close
🛃 start 🛛 🛄 Statī	FrakM	anu	ial8.03 🛛 🕥 StatTrak for Baseb	all		<u> </u>	9:15 p.m.

At all National Tournaments this report and all the following ones will be set up on the Laptops provided.

StatTrak for Baseball v8.0	-			stics	- Off	icial I	Battin	g Re	port]									
Y File Reports Update Tools	Intern	et Hel	P														-	Ξ×
📙 🖪 P 🖪 🎒 🖪 .	Z U		∎∃		12	•	Arial			-	3	3 🦉						
				09			GN											
Player	PA		BB	SH	SF	HP	CO	Н	2B	3B	HR	RBI	so	SB	CS	OBP	BA	
Kayla Rangiawha	30	29	0	1	0	0	0	13	1	1	1	8	2	1	0	.517	.448	
Keri -Moana Simeon	- 34	25	- 7	1	0	1	0	9	1	1	0	4	5	0	0	.576	.360	
TeRina Higgins	- 28	24	2	1	0	1	0	8	0	1	0	7	- 7	2	0	.556	.333	
Wanaka Noanoa	- 24	21	3	0	0	0	0	- 7	0	0	0	1	6	0	1	.500	.333	
Aizaya Anderson	- 14	12	2	0	0	0	0	4	0	0	0	2	- 7	2	0	.429	.333	
Taylor Siolo	- 29	22	5	0	1	1	0	- 7	0	0	1	10	3	1	0	.586	.318	
Michelle Walker	26	20	4	1	0	1	0	6	0	0	1	4	- 7	3	0	.560	.300	
Emma Francis	26	24	1	1	0	0	0	6	0	3	1	5	8	1	0	.360	.250	
Madison Lovatt	- 36	30	3	2	1	0	0	- 7	0	0	1	3	8	3	0	.471	.233	
Emily Rauhihi	18	16	2	0	0	0	0	3	0	2	0	2	- 7	1	0	.278	.188	
Jaymee Graham	18	- 13	5	0	0	0	0	2	0	0	0	1	- 7	1	0	.389	.154	
Edan Taufitu-Moses	12	10	1	0	0	1	0	0	0	0	0	0	5	0	0	.167	.000	
Ngaere Hautiti-Parapara	- 5	4	1	0	0	0	0	0	0	0	0	0	2	1	0	.400	.000	
Caela Heke	4	2	2	0	0	0	0	0	0	0	0	0	2	0	0	.500	.000	
TOTALS	304	252	38	7	2	5	0	72	2	8	5	47	76	16	1	.475	.286	
Players	•	-			Click	< Forma	at to Se <u>C</u> c	elect C	- T		jort	<u>F</u>	orma	.t	<u>M</u> ini	mum	Clo	se
start StatTrak	Manual8.	_	0	👌 Stat	Trak f	or Base	_	mpu	ite	9	2011		onno	u	<u>ivi</u> irii	_	9:48	

This is the standard Batting Report.

RBI's and Home Run Reports.

Setting up these reports is exactly the same manner.

- 1. You click on **Format.**
- 2. Click on Add.
- 3. Type in Report Name **RBI or Home Runs**.

In each report you will only have one heading in the **Report Line**.

4. Set the Sort Order (RBI or HR).

📝 StatTrak for Base	eball	v8	.03 -	[Batting St	tatistics	s - Official	Batting F	leport]				ĸ
🕥 File Reports Upd	ate	Tool	s Inl	ternet Help							- 8	×
H B P F 6	3	B	I	Report Fo	rmat							
												-
Player	G	R	PA	Repo	rt Forma	t Name:			Sort Order	B/	Δ	
Kayla Rangiawha	9	8	30	RBI				_	RBI 👻	.44	8	
Keri -Moana Simeor		7	34	-					RBI	.36		
TeRina Higgins		10	28	Not On	Report		Report L	ine	Descending	.33		
Wanaka Noanoa	9	7	24	G	^		RBI		O Ascending	.33		
Aizaya Anderson	7	4	14	PA AB			end			.33		
Taylor Siolo Michelle Walker	10 9	7 6	29 26	R						.31		
Emma Francis	8	6 6	26 26	H 1B					1	.25		
Madison Lovatt		10	36	2B 3B		===>			<u>D</u> efault	.23		
Emily Rauhihi	9	3	18	HR						.18		
Jaymee Graham	9	4	18	TB OE					<u>C</u> lear	.15		
Edan Taufitu-Moses	8	2	12	FC		<====				.00	0	
Ngaere Hautiti-Paraț		1	5	BB HP					ОК	.00	0	
Caela Heke	3	1	4	CO						.00	0	
				S0 SH							-	
TOTALS	10	76	304	SH SF	~				Cancel	.28	6	
+ Players						Click Form	iat to Seleci	Categor	ies .			
ALL PLAYE	RS			•			<u>C</u> om	oute	<u>S</u> ort <u>F</u> or	rmat	<u>M</u> inimum Close	
🛃 start 🛛 📮	🖞 Sta	itTra	кМали	ual8.03	🕖 Sta	atTrak for Bas	eball				🔇 🎦 🧎 9:17 p.m.	

Click on OK.

.

SNZ StatTrak Manual

Pitching Report

This is the standard Pitching Report.

🕥 StatTrak for Baseball v	0.02	(Dite	hina	C+-	tistics	066-	al Dite	hind	Dana								ſ	- 7 🗙
File Reports Update To		-	~	<pre>// // // // // // // // // // // // //</pre>	listics -	Unic	areno	cumé	у керо	πŋ							l	
	I	U I	E 3	•	Ī	12	- Aria	1			- (9 😌	🤋					
					09/1	0 11			Vellir									
Player	G	BF	W	L	IΡ	SO	BB	R			2B	3B	HR	WP	HB	Bk	ERA	
Keri -Moana Simeon	7	134	4	2	28.1	33	15	22	9	26	1	1	0	6	0	0	2.22	
Emily Rauhihi	6	99	2	1	22.2	31	16	11	9	13	3	1	0	7	1	0	2.78	
Kayla Rangiawha	1	10	0	1	2.0	2	3	2	2	2	0	0	0	0	0	0	7.00	
Wanaka Noanoa	3	45	0	0	5.0	3	14	20	- 7	10	1	0	0	8	0	0	9.80	
TOTALS	10	288	6	4	58.0	69	48	55	27	51	5	2	0	21	1	0	3.26	
Players ALL PLAYERS			•			Click Fo	ormat to	Selec <u>C</u> om	-	ories	<u>S</u> or	t	Eo	rmat	<u> </u> м	inimu	n	Close
🛃 start 🛛 🖳 StatTr	akMar	nual8.03			🕜 StatTr	ak for E	aseball									(<u>۸</u>	9:47 p.m.

REPORTS - cont

Fielding Report

This is the standard Fielding Report.

🕅 StatTrak for Baseball v8.03	- [Fie	eldin	g Stati	stics	- Fiel	ding F	Repor	t]											7 X
🕥 File Reports Update Tools Ir	nterne	t He	lp															-	а×
BPF BI	Ū	E	≣ ∄		12	▼ A	rial		•	Ø	8								
				09/		115 6	NI	Welling	iton										
Player	G	A	PO	E	SB	CS		FA											
Michelle Walker	9	2	2	0	0	0	-	1.000											
Wanaka Noanoa	9	0	3	0	0	0	-	1.000											
Jaymee Graham	5	0	2	0	0	0	-	1.000											
Caela Heke	2	0	1	0	0	0		1.000											
TeRina Higgins	10	10	50	1	3	2	7	.984											
Kayla Rangiawha	9	11	9	1	1	1	0	.952											
Taylor Siolo	8	3	36	2	0	1	0	.951											
Keri -Moana Simeon	8	17	5	2	0	0	0	.917											
Ngaere Hautiti-Parapara	9	14	18	3	0	0	0	.914											
Emily Rauhihi	- 7	4	4	1	0	0	0	.889											
Aizaya Anderson	6	5	- 15	3	0	0	0	.870											
Emma Francis	8	6	- 23	5	0	0	1	.853											
Madison Lovatt	10	0	5	2	0	0	0	.714											
Edan Taufitu-Moses	7	4	1	4	0	0	0	.556											
TOTALS	10	76	174	24	4	4	8	.912											
				_ ,															
Players ALL PLAYERS		•			Click	Format I		ct Categori pute	es <u>S</u> o	ort	E	orma	t	M	<u>/</u> inir	num	1	Clo	se
🛃 start 🛛 🖳 StatTrakMar	nual8.0	3	2) Stati	Trak for	Baseba	all								(<u> </u>	8	9:18	p.m.

On the bottom of the report you can select an individual player from that team.

This is ideal if selectors would like information on individuals to see how they performed against certain teams.

The report shows player statistics, game by game.

	or Baseball v8.03 - [Batting Si	tatis	tics	s - O	fficia	al Ba	tting	g Rep	oort]											
Of File Report	s Update Tools Internet Help																			_ 8 ×
B B	<u>F</u>	1		Ⅲ [1	0 .	- Ar	ial			-] [3		8						
			09	9/10) U1	I5G	NI	We	lline	ator	n									
Taylor Siolo	Opponent	G	R	PA	AB	BB	SH	SF	HP	CO	Η	2B	3B	HR	RBI	S 0	SB	CS	OBP	BA
Game 1	09/10 U15G NI Hutt Valley	1	0	3	3	0	0	0	0	0	0	0	0	0	0	0	0	0	.333	.000
Game 2	09/10 U15G NI North Harbo	1	2	3	3	0	0	0	0	0	2	0	0	1	2	0	0	0	.667	.667
Game 3	09/10 U15G NI Manly Warri	1	0	3	3	0	0	0	0	0	1	0	0	0	1	1	0	0	.333	.333
Game 4	09/10 U15G NI Hawkes Bay	1	2	3	1	2	0	0	0	0	1	0	0	0	0	0	0	0		
Game 5	09/10 U15G NI Waikato	1	0	4	3	1	0	0	0	0	0	0	0	0	1	1	0	0	.500	.000
Game 6	09/10 U15G NI Auckland	1	1	2	1	1	0	0	0	0	0	0	0	0	0	0	0	0	1.000	.000
Game 7	09/10 U15G NI Wellington	1	1	3	3	0	0	0	0	0	1	0	0	0	1	0	0	0	.333	.333
Game 8	09/10 U15G NI Manawatu	1	1	2	2	0	0	0	0	0	1	0	0	0	0	0	0	0	.500	.500
Game 9	09/10 U15G NI Hawkes Bay	1	0	3	1	0	0	1	1	0	0	0	0	0	2	1	1	0	.667	.000
Game 10	09/10 U15G NI Auckland	1	0	3	2	1	0	0	0	0	1	0	0	0	3	0	0	0	.667	.500
TOTALS		10	7	29	22	5	0	1	1	0	7	0	0	1	10	3	1	0	.586	.318
+ Playe	rs vr Siolo 🔹 💌			Cli	ick Fo	ormat t		ect Ca mput	ategori t e		<u>S</u> oi	rt	1	<u>F</u> or	mat		<u>M</u> inir	num		Close
🐉 start	🖳 StatTrakManual8.03	2) Sta	atTrak	for B	aseba	all										(3	9 🔏	:21 p.m.

Click on Close.

Game Scores

Make sure you

1. Click in each box. (This inserts the "x") **THIS IS A MUST**

F		12 💌 Arial	- 3	ð <u></u>	
00	Game Scores				
	(09/10 U15G NI Wel	ington		
1.	14/01/2010	09/10 U15G NI Hut		2 Lost	•
	09/10 U15 Girls NI	09/10 U15G NI We	llington 1		
	#3 94 mins TT 4-1		_		
2.	14/01/2010	09/10 U15G NI We	llington 1	13 Won	
	09/10 U15 Girls NI	09/10 U15G NI No	th Harboi 4	1	
	Colquhoun Park				
	5 Innings				
	#8 100mins TT 13-4				
3.	14/01/2010	09/10 U15G NI Ma	nlu) Alarrin (l Lost	_
э.	09/10 U15 Girls NI	09/10 U15G NI We			_
_		David Dibernivve	annyton a	>	_
_	Colquhoun Park 7 Innings				_
	#10 104 mins TT 4-3				_
	#10 104 111115 11 4-5				-
	Show Game Type 🛛 🔽 Show Ir	ningo		_	
	Show Game Type 🛛 🗰 Show In Show Location 🖉 Show N	2	<u>C</u> ompute	<u>S</u> hort	Close

Box Scores

Shows what the team did against each opposing team.

1. Make sure an "x" is in Show Batting and Pitching boxes.

It also shows you the Opposition Batting and Pitching.

To use this

- 2. Click on Opp Game button and select the opponent from the dropdown list box. One game is displayed at a time for the selected team.
- 3. Click Next, Previous, First and Last to scroll through the games one at a time.

)/ File Reports Upo	late	Tool	s Ir	itern	et ł	lelp																-	5
BPF	5	B	Ι	Ū	Ē	≣			8	ŀ	• T	imes	New F	Roman 🖃 🧭 🍪	?								
								5G N						U15G NI Auckland-1						_			
Batting	PA	AB	R	H	2B				HP		SB			Pitching	P	R	ER	BF	H			HB	SO
Wanaka Noanoa-LF	4	4	1	1	0	0	0	0	0	2	0	0	0	Keri -Moana Simeon-L	6.0	11	6	36	11	0	3	0	5
Madison Lovatt-CF	4	4	1	2	0	0	0	0	0	0	0	0	0										
TeRina Higgins-C	4	4	1	0	0	0	0	0	0	0	0	0	0										
Keri -Moana Simeon-P	4	2	2	1	0	0	0	2	0	0	0	0	0										
Jaymee Graham-DP	2	2	0	0	0	0	0	0	0	2	0	0	0										
Emily Rauhihi-DP	1	0	1	0	0	0	0	1	0	0	0	0	1										
Michelle Walker-RF	3	3	1	1	0	0	0	0	0	0	1	0	1										
Emma Francis-SS	3	3	0	0	0	0	0	0	0	2	0	0	0										
Faylor Siolo-1B	3	2	0	1	0	0	0	1	0	0	0	0	3										
Edan Taufitu-Moses-3B	2	2	0	0	0	0	0	0	0	2	0	0	0										
Aizaya Anderson-PH	1	1	0	1	0	0	0	0	0	0	0	0	1										
09/10 U15G NI Wellingt	31	27	7	7	0	0	0	4	0	8	1	0	6	09/10 U15G NI Welling	6.0	11	6	36	11	0	3	0	5
Makayla Mave-3B	4	4	0	1	0	0	0	0	0	0	0	1	0	Destiny Stirling-W	6.0	7	1	31	7	0	4	0	8
A'ieesha Setefano-SS	4	4	1	1	0	0	0	0	0	0	1	0	0										
Gabrielle Pukepuke-CF	4	4	3	3	0	0	0	0	0	1	1	1	0										
Destiny Stirling-P	4	2	2	0	0	0	0	2	0	0	0	0	0										
Tayla Paige Hura-C	4	4	1	0	0	0	0	0	0	0	0	0	0										
Kerryn Poto-PR	0	0	1	0	0	0	0	0	0	0	0	0	0										
Tyneesha Houkamau-LF	4	4	2	3	1	1	0	0	0	0	0	0	4										
Reagan Bourgeois-1B	4	4	1	1	0	0	0	0	0	1	1	0	3										
Teegan Irving-2B	4	3	0	1	0	0	0	1	0	1	0	0	0										
Tanika-Iarr Ball-RF	4	4	n	1	Π	n	n	n	Π	2	Π	Π	0										Þ
🗵 Show Batting		<u>N</u> ex	t	F	· <u>r</u> evi	ous		Gan	ne	10 a	f 10	I		Opp Game				<u>s</u>	ele	ct	C	omp	ute
Show Pitching		Firs	t		La	st	Ī	09/1	ΩL.	115G	NL	Auck	land									Clos	е

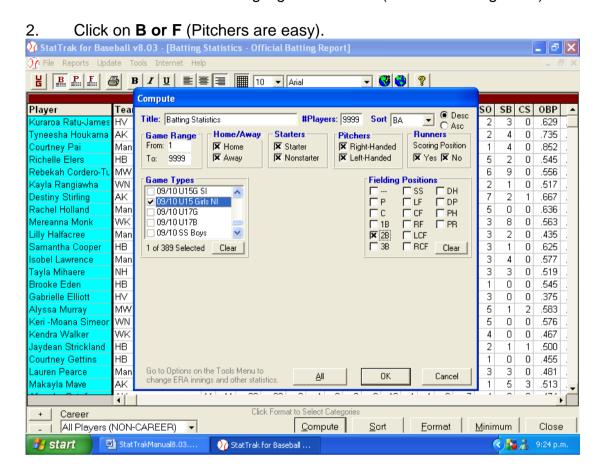
This is a great way to find any missed hits/K's/BB's etc.

By clicking on the **Select** button you can change what you would like to display in the Box Score.

SELECTING PLAYERS BY POSITION

The selectors at tournaments sometimes ask for batting/fielding statistics in certain fielding positions to help them find the tournament team.

1. Click and drag on all teams. All names should be in highlighted in Black (with blue background).



All the batting statistics will appear.

- 3. Click on **Compute.**
- 4. Click on **Game Type.** (Your tournament).
- 5. Click on **Clear** in the **Fielding Position box.**
- 6. Click fielding position you require.
- 7. Click OK.

Then print out report.

Only the batting statistics for those players who fielded in that position will be displayed.

You can change the **Title** to read the fielding position. (2nd base).

You can do the same for fielding statistics.

SELECTING MOST HOME RUNS AND RBI'S FOR ALL TEAMS

- 1. Click and drag on all teams. All names should be in black on a blue background.
- 2. Click on **B** on the Tool Bar. Every player will appear.
- 3. Click on **Format**. Select the **RBI or Home Run** report.

BPF 6	🕞 B I 🛛	≡ ∃	E		III 10	-	Arial					3		8							
			-] -	- 18	⊞ Jiu		Апаг			-			1_	<u> </u>							
Player	Team	Sele	ct R	ерог	t Forr	nat								8	HR	RBI	S 0	SB	CS	OBP	
Kuraroa Ratu-James	HV													B	2	11	2	3	0	.629	1
Fyneesha Houkama	AK			Re	port F	ormats				pdate					0	17	2	4	0	.735	1.
Courtney Pai	Manly Warringah			al Batt	ing Rep	port			ſ	paat	e —			þ	0	6	1	4	0	.852	Ε.
Richelle Elers	HBÍ		RBI Lorne	Bup							Add				0	6	5	2	0	.545	Ε.
Rebekah Cordero-Tu	MW	Home Runs Pressure Bat nztopbat ibb													2	4	6	9	0	.556	Γ.
Kayla Rangiawha	WN									C	Change				1	8	2	1	0	.517	Γ.
Destiny Stirling	AK			ult Rep	port							-		2	2	12	7	2	1	.667	Γ.
Rachel Holland	Manly Warringah		sb cs								Deleti	.		þ	0	4	5	0	0	.636	Γ.
Vereanna Monk	WK										-			3	5	3	8	0	.563	Γ.	
lilly Halfacree	Manly Warringah												þ	0	- 7	3	2	0	.435	Γ.	
Samantha Cooper	HB									_			_	4	0	5	3	1	0	.625	Γ.
sobel Lawrence	Manly Warringah										- (JK 🛛		þ	0	1	3	4	0	.577	Γ.
Fayla Mihaere	NH									_			_	þ	2	- 5	3	3	0	.519	Γ.
Brooke Eden	HB										Ca	incel		þ	0	0	1	0	0	.545	[]
Gabrielle Elliott	ΗV	L								_				D	0	2	3	0	0	.375	
Alyssa Murray	MW		-					-	-		-	-		<u> </u> 2	1	10	5	1	2	.583	
Keri -Moana Simeor	WN		10	7	34	25	- 7	1	0	1	0	9	1	1	0	4	5	0	0	.576	
Kendra Walker	WK		9	5	30	28	1	0	0	1	0	10	1	1	0	3	4	0	0	.467	
Jaydean Strickland	НВ		8	5	21	17	3	1	0	0	0	6	1	0	0	3	2	1	1	.500	Ŀ
Courtney Gettins	HB		9	3	23	20	2	1	0	0	0	7	0	1	0	4	1	0	0	.455	
Lauren Pearce	Manly Warringah		8	11	27	23	3	0	0	1	0	8	1	1	0	5	3	3	0	.481	
Makayla Mave	AK		11	12	40	33	6	1	0	0	0	11	1	1	0	1	1	5	3	.513	Ŀ
	4							• •				101				-	•	-			١
+ Career Click Format to Select Categories																					

- 4. Check that Minimum is set to zero.
- 5. Click on **Minimum** and use **no Minimum** if necessary.

SELECTING MOST HOME RUNS AND RBI'S FOR ALL TEAMS (Cont)

Don't forget you only need 10/15 players for these reports.

- 1. Click on **Compute.**
- 2. Change **Players Box** to the number of players you want e.g.15
- 3. Click on your tournament in **Game Type** box

😯 StatTrak for Base	eball v	v8.03 - [Batting Statistics - Official Batting Report]				_ 7 >	K	
🏹 File Reports Upda	ate T	ools Internet Help				_ 8 :	×	
U B P F	3 I	B Z U E ≡ ≡ 🔳 10 🗸 Arial 🔽 🔮 💡						
		Compute					ī	
Player	Tea	Tallar Duris Charles Balances 2000 Cast as	S 0	SB	CS	OBP _	*	
Kuraroa Ratu-James	ΗV	Title: Batting Statistics #Players: 9999 Sort BA Sort OAsc	2	3	0	.629		
Tyneesha Houkama	AK	Game Range Home/Away Starters Pitchers Runners	2	4	0	.735 .		
Courtney Pai	Man	From: 1 😿 Home 🕅 Starter 🕅 Right-Handed Scoring Position	1	4	0	.852		
Richelle Elers	ΗB	To: 9999 🕅 Away 🕅 Nonstarter 🕅 Left-Handed 🕅 Yes 🕅 No	5	2	0	.545		
Rebekah Cordero-Tu	MW	Game Types	6	9	0	.556 .		
Kayla Rangiawha	WN	Og/10 U15B SI	2	1	0	.517 .		
Destiny Stirling	AK	09/10 U15B NI	7	2	1	.667 .		
Rachel Holland	Man	09/10 U15G SI	5	0	0	.636 .		
Mereanna Monk	WK	▼ 09/10 U15 Girls NI IB 🕱 RF 🕱 PR	3	8	0	.563 .		
Lilly Halfacree	Man	09/10 U17G 💌 🔀 🕅 LCF	3	2	0	.435 .		
Samantha Cooper	HB	1 of 389 Selected Clear	3	1	0	.625 .		
Isobel Lawrence	Man		3	4	0	.577 .		
Tayla Mihaere	NH		3	3	0	.519		
Brooke Eden	HB		1	0	0	.545 .		
Gabrielle Elliott	ΗV		3	0	0	.375 .		
Alyssa Murray	MW		5	1	2	.583 .		
Keri -Moana Simeor	WN M		5	0	0	.576 .		
Kendra Walker	WK HB		4	0	0	.467 .		
Jaydean Strickland	нв НВ		2	1 0	1 0	.500 .		
Courtney Gettins Lauren Pearce	пь Man	Go to Options on the Tools Menu to	3	3	0	.455 .		
Makayla Mave	AK	change ERA innings and other statistics. <u>All</u> OK Cancel	1	5	3	.401 .		
iviakayia iviave	61.2			0		.513 .	•	
	•					•		
+ Career Click Format to Select Categories								
_ All Players (NON-	CAREER) ▼ Compute Sort Eormat	<u>M</u> inir	num		Close	1	
🐉 start 🛛 📱	Stat	TrakManual8.03 🕥 StatTrak for Baseball	(12	9:37 p.m.		

4. Click on **OK.**

Then print report.

EXPORT

Each night export a copy of your tournament (after you have completed balancing) on to mem stick. This is to ensure you have a good copy from previous day in case problems arise over night or next day.

Don't forget that the Mem Stick is Drive **g**: and you will need to change the Drive on the Export Screen.

Important Note – NZ Statisticians NEVER use the BACK UP options always use export options.

- 1. Click on **File**
- 2. Click on **Export Teams**
- 3. Click on the checkboxes beside the names of the teams **from your Tournament.**
- 4. Change To Drive to G:
- 5. Click on **OK**.

🕜 StatTrak for E	aseball v8.03		_ 7 🛛
File Reports Upd	te Tools Internet Help		
		y 38 ?	
	Export Teams		
	Export selected teams to the database: Baseball eams.mdb To Drive Directory To C: The Program Files All-Pro Software StatTrak for Baseball Data backup	Select Teams O9/10 U15G SI Southland O9/10 U15G NI Auckland O9/10 U15G NI Auckland O9/10 U15G NI Hutt Valley O9/10 U15G NI Manawatu O9/10 U15G NI Manawatu O9/10 U15G NI Walkato O9/10 U15G NI Walkato O9/10 U15G NI Wellington Dev O9/10 U15G NI Wellington Dev O9/10 U15G AU Wellington Dev O9/10 U17G Auckland All Clear	
📲 start	🕎 StatTrakManual8.03 🕥 StatTrak for Baseball		9:39 p.m.

Note – The Export Feature must be used to create the final version of the Tournament for return to the Chief Statistician – <u>Mem Sticks</u> containing databases created using Backup CANNOT be used to update the Full national Database.

In some case Drive will not be G depends on what Lap top you are using